

CARAV RANGE





# THE AVAN **CARAVAN RANGE**

THE AVAN CARAVAN RANGE DELIVERS STYLE, FUNCTIONALITY AND ALL THE LUXURIES YOU WOULD EXPECT IN YOUR HOME AWAY FROM HOME.

Whether it be the weekend getaway, the extended family adventure or the on-site home, Avan's caravan range will allow you to travel in comfort and style. Contemporary design combined with practical functionality ensure that all Avan caravans maximise space and features to provide the 'creature comforts' whilst you are holidaying. Avan caravans come with more quality features than any other standard van in its class. Put simply, value is standard not an option. So relax, enjoy your break and be safe in the knowledge that your Avan caravan will continue to deliver value on each and every adventure.



# THE AVAN ADVANTAGE

#### AVAN'S SUPER-STRENGTH 'SMOOTH PANEL CONSTRUCTION' DELIVERS SUPERIOR STRENGTH WITHOUT WEIGHT, MEANING BETTER FUEL ECONOMY WHEN TRAVELLING.

Every Avan caravan features double-glazed tinted windows, combined with all round insulation to maximize your living comfort in all climate conditions. The Avan caravan provides maximum comfort with a roof mounted air-conditioner and full en-suite including separate shower, toilet & vanity unit. What's more, our heavy duty battery pack & charger allows extra days of camping in remote places without the need for external power! Along with a hot water service & electric water pump, plus so many other quality standard features, this is your invitation to genuine 'Five Star' affordable travel. The Avan caravan range delivers more freedom to experience Australia's great outdoors.

#### SUPERIOR STRENGTH SMOOTH PANEL CONSTRUCTION

- $\rightarrow$  Superior insulation properties
- $\rightarrow$  Cooler in summer / warmer in winter
- → Dent resistant

SS

- $\rightarrow$  Impact resistant
- $\rightarrow$  Easy to clean
- → Less maintenance
- $\rightarrow$  Light weight
- → Greater security
- $\rightarrow$  Choice of colours exterior / interior



03 AVAN.COM.AU

# THE FEATURES & UPGRADES

BEAUTIFULLY CRAFTED FURNITURE AND DELUXE FITTINGS ADD COMFORT AND FUNCTIONALITY TO THE SPACIOUS LIVING AND KITCHEN AREAS.

Double-glazed windows with integrated block-out blind and flyscreen systems throughout the van maximize livability and privacy at all times. With fully insulated walls, floor and ceiling combined with roof-mounted air conditioner/heater, the Avan caravan ensures your comfort in all climates. The Flat Screen LCD Television on wall-mounted swivel bracket and DVD/CD/Stereo system offer the entertainment choices of home, while the fully equipped kitchen includes a conventional gas oven. Storage is not an issue with ample cupboard space including gas-assisted bed struts for extra storage under the bed.

#### INTERIOR STANDARD FEATURES

- → Aluminium framed, double glazed and tinted windows
- → Unique anti-jam, smooth operation integrated blind & flyscreen system
- → One piece flooring (no butt joins)
- → Two piece door and 'Soft-Touch' retractable screen door for increased ventilation
- → Hot water service (Gas/Electric on Shower models)
- → Electric water pump
- → 3-way fridge 90 litre (184 litre on 609, 624, 744 series) (175 litre on 560 series)
- → Hot & cold flick-mixing tap and deep bowl sink
- → 4 burner cooktop and griller with 3 x gas & 1 x electric burner
- $\rightarrow$  12 volt rangehood with light
- → Microwave Oven
- $\rightarrow$  TV aerial connection
- → 95 amp hour deep-cycle battery with built-in charger/transformer and retractable 10 metre lead
- → Tough wearing stain-resistant wall paneling
- → LED ceiling and reading lights
- → Edge-banded cabinets & benches
- → Positive push-lock cupboard latches
- → En-suite with separate shower & toilet (560,609 & 701 series)
- → Wind up roof antenna on the 560,609, & 701 series



- → Awning
- → Fully insulated sandwich panel side walls with ply-reinforced aluminium outer skin, built for
- extended durability & increased dent resistance.
  → Moulded fibreglass front & rear panels with
- premium quality 'Gelcoat' protection
- $\rightarrow$  AL-KO shock absorbers
- ightarrow LED side, front & rear marker lights
- $\rightarrow$  95 Litre fresh water tank (2 x 95 on shower vans)
- $\rightarrow$  Lockable water filler
- → 2 x 4kg gas bottles & regulator
- → Awning light
- → Interior boot light
- → 240 volt external power point
- → Step light
- → Hot-dipped galvanized chassis
- → Rear bumper
- $\rightarrow$  Light truck tyres
- → Spare wheel
- ightarrow Alloy wheels
- → Spare wheel cover
  - (Not available on Adventure Pack models)

Note: Some standard features may vary on future models & layouts.

#### THE OPTIONAL UPGRADES

- → Titanium exterior panels
- ightarrow Allure pack internal colour scheme
- → Innerspring mattress
- (Standard in all double bed layouts)
- → Air-conditioner
- → Radio/CD player
- → DVD player
- → LCD TV
- → External shower
- → Style Pack



## THE AVAN HARDTOP RANGE

THE AVAN HARDTOP CARAVAN RANGE DELIVERS STYLE, FUNCTIONALITY AND ALL THE LUXURIES YOU WOULD EXPECT IN YOUR HOME AWAY FROM HOME.

0

Clever designs and quality interior appointments optimize living space and creature comforts for your home on the road. Whether it's a weekend getaway or long distance adventure, Avan's Hardtop range will ensure travel in comfort and style. Interior styling features modern quality fabrics and deluxe appliances configured in a range of layouts for kitchen configuration, club lounge or dinette setting, bathroom / ensuite choices and sleep options.

11111111111111111

111111111



#### THE HARDTOP RANGE OFFERS SUPERIOR AERODYNAMICS FOR EFFICIENT TOWING VIA ITS OUTER SHELL STRUCTURE.

The Hardtop range offers superior aerodynamics for efficient towing via its outer shell structure. Effortless setup and novel storage ideas add further benefits to choosing a Hardtop caravan. Avan Hardtops come with more quality features than any other standard van in their class, yet the choice is yours to customise your design with a range of specialty upgrades available.





## AVAN HARDTOP SPECIFICATIONS & LAYOUTS

| HARDTOP RANGE<br>Model & Name                | <b>LENGTH</b><br>External Body | <b>LENGTH</b><br>Interior Body | <b>LENGTH</b><br>Total Garage | <b>HEIGHT</b><br>Travel | HEIGHT<br>Interior | WIDTH  | BALL WEIGHT<br>(Approx.) | TARE WEIGHT<br>(Approx.) |
|--|--------------------------------|--------------------------------|-------------------------------|-------------------------|--------------------|--------|--------------------------|--------------------------|
| HT 525 Series Erin / Rhys                    | 5150mm                         | 4910mm                         | 6650mm                        | 2690mm                  | 1915mm             | 2390mm | 135kg                    | 1280kg *                 |
| HT 525 Series Family Charlotte               | 5150mm                         | 4910mm                         | 6650mm                        | 2690mm                  | 1915mm             | 2390mm | 120kg                    | 1315kg *                 |
| HT 560 Series Frances                        | 5400mm                         | 5110mm                         | 6870mm                        | 2690mm                  | 1915mm             | 2390mm | 135kg                    | 1490kg *                 |
| HT 563 Series Marion / Tayla                 | 5490mm                         | 5210mm                         | 6990mm                        | 2690mm                  | 1915mm             | 2390mm | 135kg                    | 1465kg *                 |
| HT 563 Series Family Lily                    | 5490mm                         | 5210mm                         | 6990mm                        | 2690mm                  | 1915mm             | 2390mm | 135kg                    | 1450kg *                 |
| HT 563 Series Shower Jack / Liam             | 5490mm                         | 5210mm                         | 6990mm                        | 2690mm                  | 1915mm             | 2390mm | 140kg                    | 1670kg *                 |
| HT 609 Series Nathan / Owen / Angus / Jensen | 6040mm                         | 5950mm                         | 7700mm                        | 2690mm                  | 1915mm             | 2390mm | 140kg                    | 1790kg *                 |
| HT 624 Series Jenna                          | 6340mm                         | 6120mm                         | 7840mm                        | 2690mm                  | 1915mm             | 2390mm | 130kg                    | 1860kg *                 |
| HT 685 Series Lincoln                        | 7100mm                         | 6840mm                         | 8570mm                        | 2690mm                  | 1915mm             | 2390mm | 160kg                    | 2120kg *                 |
| HT 701 Series Ashlee                         | 6980mm                         | 6710mm                         | 8450mm                        | 2690mm                  | 1915mm             | 2390mm | 140kg                    | 2040kg *                 |

## **AVAN HARDTOP** LAYOUTS

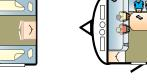


HT 525 - Erin



HT 525 - Rhys

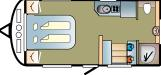
HT 563 - Tayla



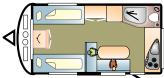


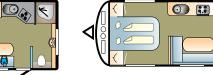


HT 563 Shower - Liam



HT 560 - Frances

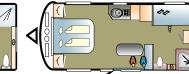




HT 609 - Nathan



HT 685 / 21' - Lincoln



HT 701 Family - Ashlee



HT 563 - Marion



HT 563 Family - Lily Triple bunk standard



HT 609 - Jensen





HT 624 Family - Jenna Triple bunk standard







HT 609 - Angus





\* Cafe or dinette seating options are available in all Hardtop models

# THE AVAN POP TOP RANGE

was

WHETHER IT BE THE WEEKEND GETAWAY OR THE EXTENDED FAMILY ADVENTURE, AVAN'S POPTOPS WILL ALLOW YOU TO TRAVEL IN COMFORT AND STYLE.





#### THE AVAN POPTOP RANGE HAS A MODEL TO SUIT EVERY FAMILY.

Contemporary design combined with practical functionality ensure that all Avan Poptop's maximise space and features to provide the 'creature comforts'

whilst you are holidaying. Avan Poptop's come with more quality features than any other standard van in its class. Put simply, value is standard not an option.





# AVAN POPTOP SPECIFICATIONS & LAYOUTS

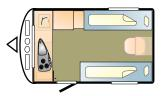
| POPTOP RANGE<br>Model & Name   | <b>LENGTH</b><br>External Body | LENGTH<br>Interior Body | <b>LENGTH</b><br>Total Garage | <b>HEIGHT</b><br>Travel | HEIGHT<br>Interior | WIDTH   | BALL WEIGHT<br>(Approx.) | TARE WEIGHT<br>(Approx.) |
|--------------------------------|--------------------------------|-------------------------|-------------------------------|-------------------------|--------------------|---------|--------------------------|--------------------------|
| PT 402 Series Gabrielle        | 3970mm                         | 3500mm                  | 5330mm                        | 2460mm *                | 2045mm             | 2390mm  | 135kg                    | 1040kg +                 |
| PT 402 Series Ray              | 3890mm                         | 4500mm                  | 5000mm                        | 2265mm *                | 2045mm             | 2390 mm | 110kg                    | 1180kg +                 |
| PT 461 Series Ray              | 4700 mm                        | 5250 mm                 | 5700 mm                       | 2265mm *                | 2045 mm            | 2390 mm | 115kg                    | 1250kg +                 |
| PT 466 Series Maddison         | 4660mm                         | 4220mm                  | 6060mm                        | 2460mm *                | 2045mm             | 2390mm  | 110kg                    | 1180kg +                 |
| PT 490 Series Ray              | 4980mm                         | 5530 mm                 | 5980 mm                       | 2265mm *                | 2045 mm            | 2390 mm | 125kg                    | 1275kg +                 |
| PT 499 Series Oscar / Leah     | 4990mm                         | 4530mm                  | 6390mm                        | 2460mm *                | 2045mm             | 2390mm  | 120kg                    | 1210kg +                 |
| PT 525 Series Erin             | 5290mm                         | 4840mm                  | 6650mm                        | 2460mm *                | 2045mm             | 2390mm  | 135kg                    | 1280kg +                 |
| PT 525 Series Family Charlotte | 5250mm                         | 4790mm                  | 6650mm                        | 2460mm *                | 2045mm             | 2390mm  | 130kg                    | 1310kg +                 |
| PT 560 Series Frances          | 5400mm                         | 5110mm                  | 6870mm                        | 2460mm                  | 2045mm             | 2390mm  | 135kg                    | 1490kg +                 |
| PT 563 Series Tayla / Marion   | 5590mm                         | 5130mm                  | 6990mm                        | 2460mm *                | 2045mm             | 2390mm  | 140kg                    | 1460kg +                 |
| PT 563 Series Family Lily      | 5590mm                         | 5130mm                  | 6990mm                        | 2460mm *                | 2045mm             | 2390mm  | 120kg                    | 1445kg +                 |
| PT 563 Series Shower Jack      | 5590mm                         | 5130mm                  | 6990mm                        | 2460mm *                | 2045mm             | 2390mm  | 140kg                    | 1610kg +                 |
| PT 563 Series Shower Liam      | 5590mm                         | 5130mm                  | 6990mm                        | 2460mm *                | 2045mm             | 2390mm  | 140kg                    | 1610kg +                 |

+ Allow approximately 170kg extra for adventure pack option.

\* Add 200mm Height to your vans travel height with an Adventure pack. Travel height with AC option fitted.



## **AVAN POPTOP** LAYOUTS



PT 402 - Gabrielle

11



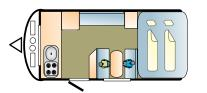
PT 466 - Maddison



PT 525 - Charlotte



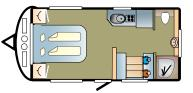
PT 563 - Jack



PT 402 - Ray



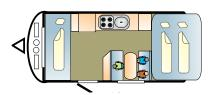
PT 499 - Oscar



PT 560 - Frances



PT 563 - Tayla



**PT 461** - Ray



PT 499 - Leah



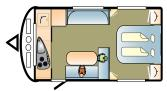
PT 563 - Liam



PT 563 - Marion



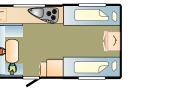
PT 490 - Ray



**PT 525** - Erin



PT 563 - Lily





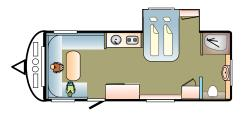


#### THE AVAN INFINITY SLIDE-OUT IS TRULY AN INSPIRATIONAL CARAVAN. WITH A HUGE ARRAY OF STANDARD FEATURES IT REALLY IS REMARKABLE VALUE.

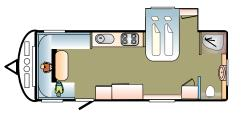
The Avan Infinity 609 and 685 twin birth van adds a touch of luxury to the Avan top of the line range. Leaving nothing to chance, the list of standard features will ensure all creature comforts have been well catered for. Superior quality appliances and materials, along with two well thought out floor plans. There is a good reason the Avan Infinity has everyone talking. The Infinity hardtop slide out island bed gives this van a generous amount of floor room, and is perfect for entertaining. The spacious rear ensuite includes separate toilet with a generous sized shower with the option for a washing machine. Towards the front of the unit, the club U shaped lounge has ample room for dining and entertaining. Close by is the well equipped kitchen complete with quality appliances and a well designed slide out pantry. With a vast range of standard features the Avan Infinity defines the true meaning of value for money. With its impressive looks, smart and spacious design the Avan Infinity slide-out is a van that must be considered when purchasing you next caravan.



| HARDTOP & POPTOP RANGE<br>Model & Name | <b>LENGTH</b><br>External Body | LENGTH<br>Interior Body | <b>LENGTH</b><br>Total Garage | <b>HEIGHT</b><br>Travel | <b>HEIGHT</b><br>Interior | WIDTH  | BALL WEIGHT<br>(Approx.) | TARE WEIGHT<br>(Approx.) |
|--|--------------------------------|-------------------------|-------------------------------|-------------------------|---------------------------|--------|--------------------------|--------------------------|
| Infinity 609 Slide-Out                 | 6230mm                         | 5970mm                  | 7700mm                        | 2860mm                  | 1975mm                    | 2470mm | 135kg                    | 2180kg                   |
| Infinity 685 Slide-Out                 | 6980mm                         | 6710mm                  | 8570mm                        | 2860mm                  | 1975mm                    | 2470mm | 110kg                    | 2230kg *                 |



INFINITY 609 - Slide Out



INFINITY 685 - Slide Out



### THE ADVENTURE PACK

#### YOU'LL SEE MORE OF AUSTRALIA WITH AN ADVENTURE PACK!

With increased strength and road clearance, your Avan with Adventure Pack option will take you far and wide, meaning more sights, more adventure. Travel with confidence as you get out and see more of the true beauty that this country offers, all while enjoying all the typical luxuries of an Avan. The Adventure Pack adds toughness to your caravan. But remember, certain conditions will not be suitable for caravan towing. If unsure, leave the van back at base and take the 4WD alone. The Avan Adventure pack is available across the whole range of campers, poptop and hardtop. Adventure Pack adds approx 100kg to Tare mass.

#### **STANDARD** FEATURES

- → Higher ground clearance
- → Bigger chassis 150 x 50mm
- → 15" wheels & tyres
- → Modified suspension
- → Extra step
- → Bigger jockey wheel
- → Drop-down stabilizers
- → Checker plate







THE STYLE PACK

#### THE AVAN STYLE PACK OFFERS THE PERFECT COMBINATION OF STYLE AND LUXURY TO THIS ALREADY STYLISH RANGE.

The style pack includes two toned feature overhead doors with soft close hinges and stylish chrome handles, LED feature strip lighting, modern glass shower door and vanity basin. The style pack is sure to make your van one of the most stylish van on the market. This optional upgrade adds value and class to any Avan caravan in the range.





## OTHER FEATURES

#### HAND CRAFTED INTERIORS

Avan incorporates it's own specialised construction of the interior furniture in all its vans. Edge-banded timber construction produces a sophisticated and appealing living environment while providing the durability for holidaying use. Fine craftsmanship and technology ensures a superior finish is standard. While a versatile day/night configuration allows you to enjoy greater comfort in your own home on wheels.

#### STRENGTHENED AERODYNAMIC EXTERIOR PANELS

Avan has over 20 years of manufacturing experience in bonded panel construction. Our unique insulated sandwich panel side walls, with ply re-enforced aluminium outer skin, are built to withstand the rigours of travel and camping life. Our trademark sleek lines and smooth finish have been at the forefront of industry innovation and forced the competition to follow. The construction process incorporates styrene foam insulation, 2 x layers of ply and smooth pre-painted aluminium outer panels for ultimate styling. The smooth pre-painted aluminium outer panels offer unique advantages over fibreglass including: superior strength, lower weight per square metre, surface style, UVresistance, low dirt-retention.

#### SUPERIOR CENTURION CHASSIS

Unique to Avan, the Centurion Chassis offers superior support for your Camper. Hot dipped galvanized steel ensures that your Avan will remain protected from corrosive elements that can fatigue other types of chassis. Intelligent engineering design maximizes strength and resistance to torsion and compression via pressed hole cross-members. The unique design also allows better protection to electrical wiring running underneath your van. For your long-term peace of mind, choose the Avan Centurion Chassis.

#### AUGMENTED POWER SUPPLY

Every Avan caravan features the most advanced electrical system giving maximum utility, wherever your adventures take you. Our top of the range AC Delco 95 Amp/hour battery pack and 18 Amp charger & power supply, including battery level indicator and water level indicator, give you peace of mind and confidence.





## ABOUT AVAN

17

FOR OVER 20 YEARS AVAN HAS REVOLUTIONISED THE CARAVAN AND RV INDUSTRY. FROM HUMBLE BEGINNINGS WITHIN A GARAGE IN HALLAM, VICTORIA, AVAN HAS GROWN TO BECOMING A MAJOR AUSTRALIAN BASED MANUFACTURER OF CAMPERS, CARAVANS AND MOTORHOMES.

Along the way thousands of holiday makers, travellers and adventure seekers alike have happily experienced new heights in style, comfort and value. Avan continues to set new benchmarks in RV design and innovation with customers at the forefront of every decision. Our revolutionary construction techniques, sophisticated designs and hand crafted interiors deliver a quality range of campers, caravans and motorhomes. The remarkable popularity of the Avan continues to grow as many more Australians discover the unique appeal of our products. With dealers located across the country and Avan products featuring at all major caravan shows there is plenty of opportunities to physically tour our range. Thank you for taking some time to discover why our distinctive range of caravans have won over the experienced caravanners and first-timers alike.



# THE AVAN CARAVAN RANGE



#### **PRODUCT CATALOGUE**

#### AVAN... **OTHERS FOLLOW.**

Illustrations are not always standard units. Plans, dimensions and weights are subject to change without notice due to ongoing design and development of product and are subject to © copyright. All patents pending. Reproduction of colour and materials in photographs are as accurate as possible at time of printing. Colours, weights and

#### AVAN.COM.AU

materials may vary at time of manufacture. Please check with your Avan dealer to ensure your chosen van specifications, equipment and colours are available prior to placing order.

Avan Campers, Caravans, Hardtops © Copyright 2015

#### **Authorised Dealer**



#### · (07) 4151 3000

- BEN@SEARLESRVCENTRE.COM.AU Q 23 PHOEBE CRST,
- G WWW.SEARLESRVCENTRE.COM.AU
- **BUNDABERG QLD 4670**